Report of Audit

on the

Financial Statements

of the

Union County Insurance Fund Commission

for the

Years Ended December 31, 2021 and 2020

DECEMBER 31, 2021 AND 2020

<u>INDEX</u>

		NUMBER
FINAN	ICIAL SECTION	
Indepe	endent Auditor's Report	1-3
Ċo	endent Auditor's Report on Internal Control Over Financial Reporting and on impliance and Other Matters Based on an Audit of Financial Statements Performed Accordance with Government Auditing Standards	4-5
Manag	gement Discussion and Analysis	6-9
BASIC	C FINANCIAL STATEMENTS	
EXHIB	BITS	
"A"	Statements of Net Position as of December 31, 2021 and 2020	10
"B"	Statements of Revenue, Expenses and Changes in Net Position for the Years Ended December 31, 2021 and 2020	11
"C"	Statements of Cash Flows for the Years Ended December 31, 2021 and 2020	12
Notes	to Financial Statements - December 31, 2021 and 2020	13-23
SUPP	LEMENTARY INFORMATION	
<u>SCHE</u>	<u>DULES</u>	
"A"	Historical Year Operating Results Analysis-Fund Years 2018, 2019, 2020 and 2021 - December 31, 2021	24
"B"	Historical Balance Sheet-Fund Years 2018, 2019, 2020 and 2021 - December 31, 2021	25
"C"	Fund Year Operating Results Analysis - Fund Year 2018 - December 31, 2021	26
"C"	Fund Year Operating Results Analysis - Fund Year 2019 - December 31, 2021	
"C"	Fund Year Operating Results Analysis - Fund Year 2020 - December 31, 2021	27
"C"	Fund Year Operating Results Analysis - Fund Year 2021 - December 31, 2021	28 29
		-

DECEMBER 31, 2021 AND 2020

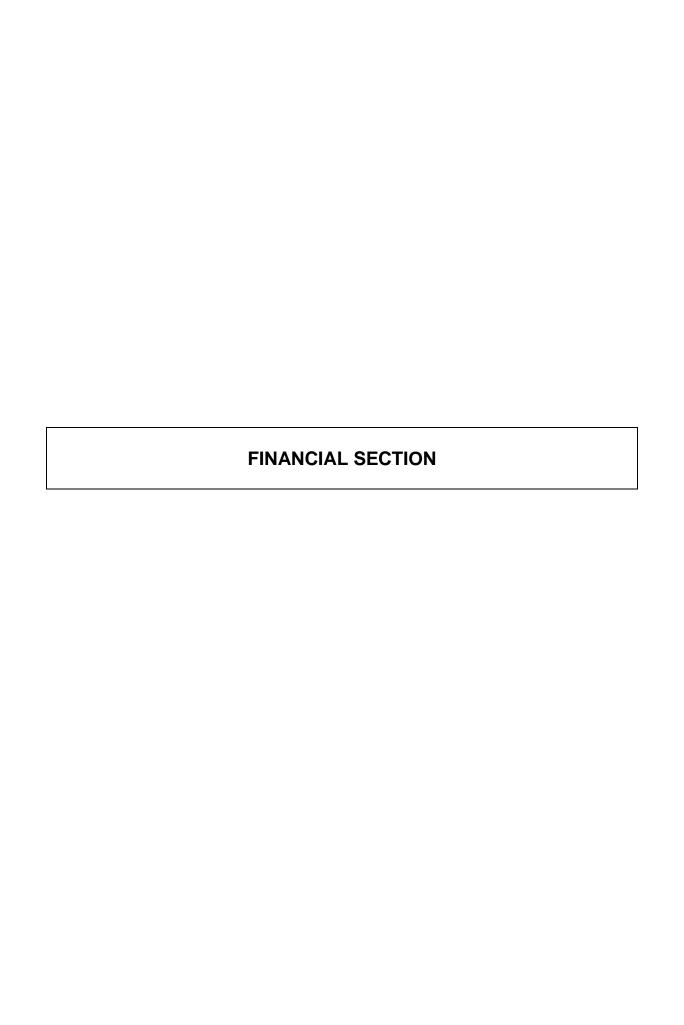
INDEX(CONTINUED)

		PAGE <u>NUMBER</u>
"D"	Fund Year Account Operating Results Analysis-Fund Year 2018 - December 31, 2021	30
"D"	Fund Year Account Operating Results Analysis-Fund Year 2019 - December 31, 2021	31
"D"	Fund Year Account Operating Results Analysis-Fund Year 2020 - December 31, 2021	32
"D"	Fund Year Account Operating Results Analysis-Fund Year 2021 - December 31, 2021	33
"E"	Fund Year Claims Analysis-Fund Year 2018 - December 31, 2021	34
"E"	Fund Year Claims Analysis-Fund Year 2019 - December 31, 2021	35
"E"	Fund Year Claims Analysis-Fund Year 2020 - December 31, 2021	36
"E"	Fund Year Claims Analysis-Fund Year 2021 - December 31, 2021	37
"F"	Statement of Expenditures-Fund Year 2018 - for the Year Ended December 31,	38
"F"	2021 Statement of Expenditures-Fund Year 2019 - for the Year Ended December 31,	39
"F"	2021 Statement of Expenditures-Fund Year 2020 - for the Year Ended December 31, 2021	40
"F"	Statement of Expenditures-Fund Year 2021 - for the Year Ended December 31, 2021	41
	Required Supporting Schedule-Year End - Analysis of Cash and Investments - nber 31, 2021	42
	Required Supporting Schedule-Year End Report - Analysis of Accounts Receivable - nber 31, 2021	43
	Required Supporting Schedule-Year End Report - Analysis of Prepaid Expenses - nber 31, 2021	43
	Required Supporting Schedule-Year End Report - Analysis of Expenses Payable - nber 31, 2021	43

DECEMBER 31, 2021 AND 2020

INDEX(CONTINUED)

Reconciliation of Claims Liabilities by Fund for the Period - January 1, 2021 to December	PAGE <u>NUMBER</u>
31, 2021	44
Ten-Year Claims Development Information	45
Comments and Recommendations	46



308 East Broad Street, Westfield, New Jersey 07090-2122
Telephone 908-789-9300 Fax 908-789-8535
E-mail info@scnco.com

INDEPENDENT AUDITOR'S REPORT

Board of Commissioners Union County Insurance Fund Commission Administration Building 10 Elizabeth Plaza Elizabeth, NJ 07202

Report on the Audit of the Financial Statements

Qualified Opinion

We have audited the accompanying financial statements of the Union County Insurance Fund Commission (the "Fund"), which comprises the statements of net position as of December 31, 2021 and 2020 and the related statements of revenue, expenses and changes in net position, and cash flows for the years then ended, and the related notes to the financial statements.

In our opinion, except for the possible effects of the matter described in the Basis of Qualified Opinion section of our report, the financial statements referred to in the first paragraph present fairly, in all material respects, the financial position of the Union County Insurance Fund Commission as of December 31, 2021 and 2020, and the changes in its net position and its cash flows for the years then ended in accordance with accounting principles generally accepted in the United States of America.

Basis of Qualified Opinion

We did not extend our audit to the underlying actuarial assumptions for Incurred But Not Reported (IBNR) reserve amounts since they are prepared by the Fund's actuary as permitted by the Departments of Community Affairs and Banking and Insurance, State of New Jersey.

We conducted our audit in accordance with auditing standards generally accepted in the United States of America and the standards applicable to financial audits contained in *Government Auditing Standards*, issued by the Comptroller General of the United States. Our responsibilities under those standards are further described in the Auditor's Responsibilities for the Audit of the Financial statements section of our report. We are required to be independent of the Suburban Municipal Joint Insurance Fund and to meet our other ethical responsibilities in accordance with the relevant ethical requirements relating to our audit. We believe that the audit evidence we have obtained is sufficient and appropriate to provide a basis for our qualified audit opinion.

SUPLEE, CLOONEY & COMPANY

Responsibilities of Management for the Financial Statements

The Fund's management is responsible for the preparation and fair presentation of the financial statements in accordance with accounting principles generally accepted in the United States of America, and for the design, implementation, and maintenance of internal control relevant to the preparation and fair presentation of financial statements that are free from material misstatement, whether due to fraud or error.

In preparing the financial statements, management is required to evaluate whether there are conditions or events, considered in the aggregate, that raise substantial doubt about the Fund's ability to continue as a going concern within one year after the date that the financial statements are available to be issued.

Auditor's Responsibility for the Audit of the Financial Statements

Our objectives are to obtain reasonable assurance about whether the financial statements as a whole are free from material misstatement, whether due to fraud or error, and to issue an auditor's report that includes our opinion. Reasonable assurance is a high level of assurance but is not absolute assurance and, therefore, is not a guarantee that an audit conducted in accordance with generally accepted auditing standards and *Government Auditing Standards* will always detect a material misstatement when it exists. The risk of not detecting a material misstatement resulting from fraud is higher than for one resulting from error as fraud may involve collusion, forgery, intentional omissions, misrepresentations, or the override of internal controls. Misstatements are considered material if there is a substantial likelihood that, individually or in the aggregate, they would influence the judgment made by a reasonable user based on the financial statements.

In performing an audit in accordance with generally accepted auditing standards and Government Auditing Standards, we:

- Exercise professional judgment and maintain professional skepticism throughout the audit.
- Identify and assess the risks of material misstatement of the financial statements, whether
 due to fraud or error, and design and perform audit procedures responsive to those risks.
 Such procedures include examining, on a test basis, evidence regarding the amounts and
 disclosures in the financial statements.
- Obtain an understanding of internal control relevant to the audit in order to design audit
 procedures that are appropriate in the circumstances, but not for the purpose of expressing
 an opinion on the effectiveness of the Fund's internal control. Accordingly, no such opinion
 is expressed.
- Evaluate the appropriateness of accounting policies used and the reasonableness of significant accounting estimates made by management, as well as evaluate the overall presentation of the financial statements.
- Conclude whether, in our judgment, there are conditions or events, considered in the aggregate, that raise substantial doubt about the Fund's ability to continue as a going concern for a reasonable period of time.

We are required to communicate with those charged with governance regarding, among other matters, the planned scope and timing of the audit, significant audit findings, and certain internal control-related matters that we identified during the audit.

SUPLEE, CLOONEY & COMPANY

Supplementary Information

Our audit was conducted for the purpose of forming opinions on the financial statements that collectively comprise the Union County Insurance Fund Commission's financial statements. The supplementary schedules are presented for purposes of additional analysis and are not a required part of the financial statements.

The schedules listed above are the responsibility of management and were derived from and relate directly to the underlying accounting and other records used to prepare the financial statements. Such information has been subjected to the auditing procedures applied in the audit of the financial statements and certain additional procedures, including comparing and reconciling such information directly to the underlying accounting and other records used to prepare the financial statements or to the financial statements themselves, and other additional procedures in accordance with auditing standards generally accepted in the United States of America. In our opinion, the supplementary information is fairly stated in all material respects in relation to the financial statements taken as a whole.

Other Reporting Required by Government Auditing Standards

In accordance with *Government Auditing Standards*, we have also issued our report dated August 25, 2022 on our consideration of the Fund's internal control over financial reporting and on our tests of its compliance with certain provisions of laws, regulations, contracts, and grant agreements and other matters. The purpose of that report is to describe the scope of our testing of internal control over financial reporting and compliance and the results of that testing, and not to provide an opinion on internal control over financial reporting or on compliance. That report is an integral part of an audit performed in accordance with *Government Auditing Standards* in considering the Union County Insurance Fund Commission's financial reporting and compliance.

Signla Clas + Carry

August 25, 2022



308 East Broad Street, Westfield, New Jersey 07090-2122
Telephone 908-789-9300 Fax 908-789-8535
E-mail info@scnco.com

INDEPENDENT AUDITOR'S REPORT ON
INTERNAL CONTROL OVER FINANCIAL REPORTING
AND ON COMPLIANCE AND OTHER MATTERS
BASED ON AN AUDIT OF BASIC FINANCIAL
STATEMENTS PERFORMED IN ACCORDANCE WITH
GOVERNMENT AUDITING STANDARDS

Board of Commissioners Union County Insurance Fund Commission Administration Building 10 Elizabeth Plaza Elizabeth, NJ 07202

We have audited, in accordance with the auditing standards generally accepted in the United States of America, and the standards applicable to financial audits contained in *Government Auditing Standards* issued by the Comptroller General of the United States, the financial statements of the Union County Insurance Fund Commission (the "Commission") as of and for the year ended December 31, 2021, and the related notes to the financial statements, which collectively comprise the Union County Insurance Fund Commission's financial statements, and have issued our report thereon dated August 25, 2022.

Internal Control Over Financial Reporting

In planning and performing our audit of the financial statements, we considered the Union County Insurance Fund Commission's control over financial reporting (internal control) to determine the audit procedures that are appropriate in the circumstances for the purpose of expressing our opinions on the financial statements but not for the purpose of expressing an opinion on the effectiveness of the Commission's internal control. Accordingly, we do not express an opinion on the effectiveness of the Union County Insurance Fund Commission's internal control.

A deficiency in internal control exists when the design or operation of a control does not allow management or employees, in the normal course of performing their assigned functions, to prevent, or detect and correct, misstatements on a timely basis. A material weakness is a deficiency, or a combination of deficiencies, in internal control, such that there is a reasonable possibility that a material misstatement of the entity's financial statements will not be prevented, or detected and corrected on a timely basis. A significant deficiency is a deficiency, or a combination of deficiencies, in internal control that is less severe than a material weakness, yet important enough to merit attention by those charged with governance.

SUPLEE, CLOONEY & COMPANY

Our consideration of internal control was for the limited purpose described in the first paragraph of this section and was not designed to identify all deficiencies in internal control that might be material weaknesses or significant deficiencies. Given these limitations, during our audit we did not identify any deficiencies in internal control that we consider to be material weaknesses. However, material weaknesses may exist that have not been identified.

Compliance and Other Matters

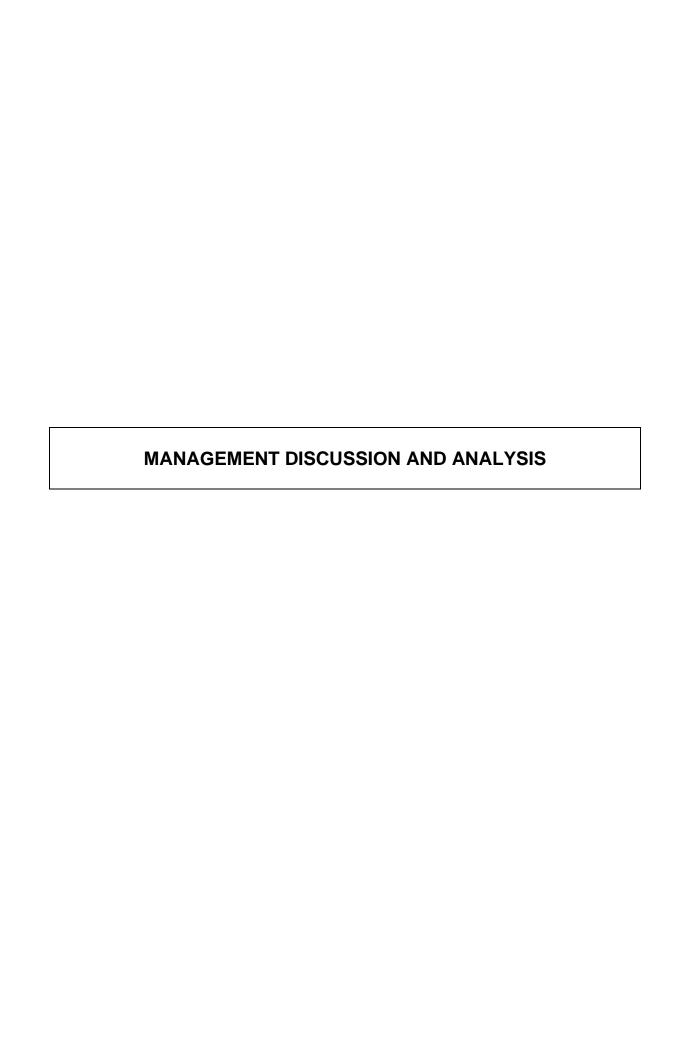
As part of obtaining reasonable assurance about whether the Union County Insurance Fund Commission's financial statements are free from material misstatement, we performed tests of its compliance with certain provisions of laws, regulations, contracts, and grant agreements, noncompliance with which could have a direct and material effect on the determination of financial statement amounts. However, providing an opinion on compliance with those provisions was not an objective of our audit, and accordingly, we do not express such an opinion. The results of our tests disclosed no instances of noncompliance or other matters that are required to be reported under *Government Auditing Standards*.

Purpose of This Report

The purpose of this report is solely to describe the scope of our testing of internal control and compliance and the results of that testing, and not to provide an opinion on the effectiveness of the entity's internal control or on compliance. This report is an integral part of an audit performed in accordance with *Government Auditing Standards* in considering the entity's internal control and compliance. Accordingly, this communication is not suitable for any other purpose.

Dyla Cley + arr

August 25, 2022



UNION COUNTY INSURANCE FUND COMMISSION MANAGEMENT DISCUSSION AND ANALYSIS FOR THE YEAR ENDED DECEMBER 31, 2021 UNAUDITED

This section of the annual financial report of the Fund presents a discussion and analysis of the financial performance of the Fund for the years ended December 31, 2021 and 2020. It is to be read in conjunction with the basic financial statements, the notes, and supplementary schedules that follow this section.

OVERVIEW OF ANNUAL FINANCIAL REPORT

The Fund's basic financial statements are presented in conformity with generally accepted accounting principles for governmental entities and insurance enterprises where applicable. The primary purpose of the Fund is to provide low cost insurance coverage for its members. The Fund maintains separate enterprise funds by incurred years and line of coverage. The financial statements include Statements of Net Position; Statements of Revenues, Expenses and Changes in Net Position; Statements of Cash Flows; and Notes to Financial Statements.

The Statements of Net Position present the financial position of the Fund on a historical cost basis. These statements present information on the Fund's assets and liabilities, with the difference reported as net position.

The Statements of Revenues, Expenses and Changes in Net Position present the results of the business activities of the Fund over the course of the fiscal year and information as to how the net position changed during the year. The change in net position for an enterprise fund is similar to net profit or loss for any other insurance company.

The Statements of Cash Flows present changes in cash and cash equivalents, resulting from operational, financing, and investing activities. These statements present cash receipts and cash disbursement information, without consideration of the earnings event or when an obligation arises.

The Notes to Financial Statements provide required disclosures and other information that are essential to an understanding of material data provided in the basic financial statements. The notes present information that include accounting policies, significant account balances and activities, material risks, obligations, commitments, contingencies and subsequent events, if any.

FUND'S FINANCIAL HIGHLIGHTS

Summary Statements of Net Position

		December 31,				Net Chan	<u>ge</u>	
		<u>2021</u>		<u>2020</u>		<u>\$</u>	<u>%</u>	<u>2019</u>
Cash and Cash Equivalents	\$	12,794,293	\$	11,273,792	\$	1,520,501	13.5% \$	7,979,477
Excess Insurance Receivable		308,775		429,515		(120,740)	-28.1%	-
Other Receivables		0		0		0	0.0%	12,141
Investment in Joint Venture		1,910,727		2,023,024	_	(112,297)	-5.6%	2,076,235
Total Assets	<u>\$</u>	15,013,795	<u>\$</u>	13,726,331	<u>\$</u>	1,287,464	9.4% \$	10,067,853
Liabilities:								
Accounts Payable	\$	10,287	\$	10,239	\$	48	0.5% \$	9,450
Deferred Revenue		673,742		-		673,742	100.0%	-
Loss Reserves		8,448,753		9,090,978		(642,225)	-7.1%	6,208,575
Total Liabilities		9,132,782	_	9,101,217		31,565	0.3%	6,218,025
Net Position		5,881,013		4,625,114		1,255,899	27.2%	3,849,828
Total liabilities and net position	<u>\$</u>	15,013,795	<u>\$</u>	13,726,331	<u>\$</u>	1,287,464	9.4% <u>\$</u>	10,067,853

Total assets at December 31, 2021 and 2020, consisting principally of cash and cash equivalents, amounted to \$15.0 million and \$13.7 million at December 31, 2021 and 2020, respectively. Cash and cash equivalents increased \$1.5 million. Loss reserves decreased \$642 thousand. Net position increased \$1.256 million.

Summary Statement of Revenues, Expenses and Change in Net Position

		Year ended December 31			Net Chang		
		<u>2021</u>	<u>2020</u>		<u>\$</u>	<u>%</u>	<u>2019</u>
Operating Revenues - Assessments	<u>\$</u>	3,890,028 \$	5,124,850	\$	(1,234,822)	<u>-24.1%</u> \$	4,982,337
Operating Expenses: Provision for Claims and Claims Expenses Administration		1,959,791 190,847	4,180,962 187,270		(2,221,171) 3,577	-53.1% 1.9%	3,161,704 180,687
Total Operating Expenses	\$	2,150,638 \$	4,368,232	\$	(2,217,594)	-50.8% \$	3,342,391
Operating Income (Loss)	\$	1,739,390 \$	756,618	\$	982,772	129.9% \$	1,639,946
Interest Income Net Change in Investment in Joint Venture		53,806 (112,297)	71,878 (53,210)		(18,072) (59,087)	-25.1% -111.0%	130,438 70,232
Change in Net Position	\$	1,680,899 *\$	775,286	\$	905,613	116.8% \$	1,840,615
Net Position, Beginning of Year Equity distribution to members	\$	4,625,114 \$ (425,000)	3,849,828		775,286	20.1% \$	2,009,213
Net Position, End of Year	\$	5,881,013 \$	4,625,114	\$	1,680,899	<u>36.3%</u> \$	3,849,828

Assessments for the year amounted to \$3.9 million, a decrease of \$1.2 million from the prior year. The provision for claims and claims expenses amounted to \$2.0 million, a decrease of \$2.2 million from the prior year. The decrease is largely attributable to reduced COVID claims. Administration expenses increased slightly to \$191 thousand.

COMMISSION OVERVIEW

The Union County Insurance Fund Commission (the "Commission") was formed by the Union County Board of Chosen Freeholders pursuant to the authority of N.J.S.A. 40A:10-1, et seq. The Commission was established for the purpose of achieving cost savings through the joint purchase or self-funding of insurance. The Board of Commissioners is comprised of three (3) officials.

An executive director appointed by the Commissioners is responsible for the overall administration of the Commission.

The following coverages are offered by the Commission to its members:

- a) Workers' Compensation and Employers' Liability, USL&H and Harbor Marine/Jones Act
- b) General Liability including Law Enforcement Liability and Employee Benefits Liability
- c) Automobile Liability including PIP and Uninsured/Underinsured Motorists Coverage
- d) Property, Automobile Physical Damage and Boiler & Machinery

The Commission, via the County, provides for excess insurance through membership in the New Jersey Counties Excess Joint Insurance Fund (NJC).

Contacting the Fund's Management

Questions concerning the Fund's annual financial report should be addressed to the Commission's Executive Director at the Union County Insurance Fund Commission, c/o PERMA, 9 Campus Drive, Parsippany, NJ 07054.



STATEMENTS OF NET POSITION DECEMBER 31, 2021 AND 2020

	<u>2021</u>		<u>2020</u>
<u>Assets</u>			
Cash and Cash Equivalents Excess Insurance Receivable Investment in Joint Venture	\$ 12,794,293 308,775 1,910,727	\$	11,273,792 429,515 2,023,024
Total Assets	\$ 15,013,795	\$	13,726,331
<u>Liabilities and Net Position</u> Liabilities:			
Accounts Payable Deferred Revenue Loss Reserves Total Liabilities	\$ 10,287 673,742 8,448,753 9,132,782	\$	10,239 - 9,090,978 9,101,217
Net Position:			
Net Position - Unrestricted	\$ 5,881,013	\$	4,625,111
Total Net Position	\$ 5,881,013	\$_	4,625,111
Total Liabilities and Net Position	\$ 15,013,795	\$	13,726,328

The accompanying Notes to Financial Statements are an integral part of this statement.

STATEMENT OF REVENUES, EXPENSES AND CHANGES IN NET POSITION FOR THE YEARS ENDED DECEMBER 31, 2021 AND 2020

		<u>2021</u>	<u>2020</u>
Operating Revenue: Assessments - Participating Members	\$_	3,890,028	\$ 5,124,850
Total Operating Revenue	\$_	3,890,028	\$ 5,124,850
Operating Expenses: Provision for Claims and Claim Adjustment Expense Administration Total Operating Expenses	\$ _	1,959,791 190,847 2,150,638	\$ 4,180,962 187,270 4,368,232
Operating Income	\$ \$	1,739,390	\$ 756,618
Non-operating Revenues: Interest Income Net Change in Investment in Joint Ventures	_	53,806 (112,297)	71,878 (53,210)
Net Income	\$	1,680,899	\$ 775,286
Net Position, Beginning of Year		4,625,114	3,849,828
Surplus Return to Participating Member	_	(425,000)	
Net Position, End of Year	\$ _	5,881,013	\$ 4,625,114

The accompanying Notes to Financial Statements are an integral part of this statement.

STATEMENTS OF CASH FLOWS FOR THE YEARS ENDED DECEMBER 31, 2021 AND 2020

		<u>2021</u>	2020
Cash Flows from Operating Activities: Receipts from Participating Members' Assessments Payments for Claims and Claims Adjustment Expense Payments for Administration Expenses	\$	4,563,770 (2,481,276) (190,799)	\$ 5,124,850 (1,728,074) (174,340)
Net Cash Provided by Operating Activities	\$_	1,891,695	\$ 3,222,436
Cash Flows from Investing Activities: Interest Income	\$_	53,806	\$ 71,878
Net Cash Provided by Investing Activities	\$_	53,806	\$ 71,878
Cash Flows from Noncapital Financing Activities: Fund Equity Distribution to Participating Members	\$_	(425,000)	\$
Net Cash Used by Noncapital Financing Activities	\$_	(425,000)	\$
Net Increase in Cash and Cash Equivalents	\$	1,520,501	\$ 3,294,314
Cash and Cash Equivalents - Beginning of Year	_	11,273,792	7,979,477
Cash and Cash Equivalents - End of Year	\$ _	12,794,293	\$ 11,273,792
Reconciliation of Operating Income to Net Cash Provided b Operating Activities:	у		
Operating Income (Loss) Changes in Operating Assets and Liabilities: Adjustments to Reconcile Operating Income/(Loss) to Net Cash Provided by Operating Activities: Changes in Assets and Liabilities:	\$	1,739,390	\$ 756,618
(Increase)/Decrease in Excess Insurance Receivable (Increase)/Decrease in Other Receivables		120,740	(429,515) 12,141
Increase/(Decrease) in Accounts Payable Increase/(Decrease) in Deferred Revenue		48 673,742	789
Increase/(Decrease) in Loss Reserves	_	(642,225)	2,882,403
Net Cash Provided by Operating Activities	\$ _	1,891,695	\$ 3,222,436

NOTES TO FINANCIAL STATEMENTS

DECEMBER 31, 2021 AND 2020

(1) ORGANIZATION AND DESCRIPTION OF THE COMMISSION

The Union County Insurance Fund Commission (the "Commission") was formed by the Union County Board of Chosen Freeholders pursuant to the authority of N.J.S.A. 40A:10-1, et seq. The Commission was established for the purpose of achieving cost savings through the joint purchase or self-funding of insurance. The Board of Commissioners is comprised of three (3) officials.

An executive director appointed by the Commissioners is responsible for the overall administration of the Commission.

The following coverages are offered by the Commission to its members:

- Workers' Compensation and Employers' Liability, USL&H and Harbor Marine/Jones Act
- b) General Liability including Law Enforcement Liability and Employee Benefits Liability
- c) Automobile Liability including PIP and Uninsured/Underinsured Motorists Coverage
- d) Property, Automobile Physical Damage and Boiler & Machinery
- e) Cyber Liability

The Commission provides for excess insurance through membership in the New Jersey Counties Excess Joint Insurance Fund (NJC). Excess coverage is provided for all of the above as well as Public Officials Liability, Employment Practices Liability, Crime, Pollution Liability, Employed Lawyers Liability, and Non-Owned Aircraft Liability.

(2) SUMMARY OF SIGNIFICANT ACCOUNTING POLICIES

Reporting Entity

Government Accounting Standards Board ("GASB") No. 14, "The Financial Reporting Entity" establishes standards to determine whether a governmental component unit should be included in the financial reporting entity. The basic criterion for inclusion or exclusion from the financial reporting entity is the exercise of oversight responsibility over agencies, boards and commissions by the primary government. The exercise of oversight responsibility includes financial interdependency, selection of governing authority, designation of management, ability to significantly influence operations, and accountability for fiscal matters. The Commission has determined that there were no additional entities required to be included in the reporting entity under the criteria as described above, in the current year. In addition, the Commission is not includable in any other reporting entity on the basis of such criteria.

NOTES TO FINANCIAL STATEMENTS

DECEMBER 31, 2021 AND 2020

(2) SUMMARY OF SIGNIFICANT ACCOUNTING POLICIES (CONTINUED)

Basis of Presentation, Fund Accounting

The financial statements of the Commission have been prepared in accordance with generally accepted accounting principles applicable to enterprise funds of State and Local Governments on a going concern basis. The focus of an enterprise fund, is the measurement of economic resources, that is, the determination of net income, financial position and cash flows.

Enterprise Funds are used to account for activities that are operated in a manner similar to private business enterprises.

Accrual Basis of Accounting

The Commission uses the accrual basis of accounting, whereby income is recorded as earned and expenses are recognized as incurred.

Income Taxes

The Commission is a tax-exempt organization and is not subject to either federal or state income taxes.

Assessments

The gross claim fund assessment is determined by the actuary and, when combined with expense and other projections, constitutes the Commission's budget.

Prepaid Expenses

Prepaid expenses consist of the prepaid portion of administrative expenses.

Deferred Revenue

Deferred revenue represents the unearned assessments.

Administrative Expenses

Administrative expenses are comprised mainly of compensation for services rendered by servicing organizations and appointed officials pursuant to written fee guidelines submitted and approved by a majority of the Commissioners.

NOTES TO FINANCIAL STATEMENTS

DECEMBER 31, 2021 AND 2020

(2) <u>SUMMARY OF SIGNIFICANT ACCOUNTING POLICIES (CONTINUED)</u>

Unpaid Claims Liabilities

The Commission establishes claims liabilities based on estimates of the ultimate cost of claims that have been reported but not settled, and of claims that have been incurred but not reported. The length of time for which such costs must be estimated varies depending on the coverage involved. Estimated amounts of salvage and subrogation and reinsurance recoverable on unpaid claims are deducted from the liability for unpaid claims. Because actual claims costs depend on such complex factors as inflation, changes in doctrines of legal liability, and damage awards, the process used in computing claims liabilities does not necessarily result in an exact amount, particularly for coverages such as general liability. Claims liabilities are recomputed periodically using a variety of actuarial and statistical techniques to produce current estimates that reflect recent settlements, claim frequency, and other economic and social factors. A provision for inflation in the calculation of estimated future claims costs is implicit in the calculation because reliance is placed both on actual historical data that reflect past inflation and on other factors that are considered to be appropriate modifiers of past experience. Adjustments to claims liabilities are charged or credited to expense in the periods in which they are made.

The accountants' audit procedures were not extended to the underlying actuarial assumptions for Incurred But Not Reported (IBNR) Reserve amounts since they are prepared by the Commission's Actuary.

Claims Case Reserves

Case reserves include estimated unpaid claim costs for claimants and allocated claim adjustment expenses as reported by the service agent.

Claims Incurred But Not Reported (IBNR) Reserve

In order to recognize claims incurred but not reported, a reserve is calculated by the Commission's actuary.

IBNR reserves include:

- a. Known loss events that are expected to later be presented as claims,
- b. Unknown loss events that are expected to become claims, and
- c. Expected future development on claims already reported.

NOTES TO FINANCIAL STATEMENTS

DECEMBER 31, 2021 AND 2020

(2) SUMMARY OF SIGNIFICANT ACCOUNTING POLICIES (CONTINUED)

<u>Discount</u>

The Commission has elected to report the estimated liability for claims reserves and IBNR on a discounted basis based on an approximate projected 1.0% annual interest rate which varies by coverage. As with all projections, there is an uncertainty as to whether the underlying assets and claims payments will support the projected discount.

(3) CASH AND CASH EQUIVALENTS

The Commission considers cash in banks and Short-Term Investments with original maturities of three months or less as cash and cash equivalents.

Deposits

New Jersey statutes permit the deposit of public funds in institutions located in New Jersey which are insured by the Federal Deposit Insurance Corporation (FDIC), the Savings Association Insurance Fund (SAIF), or by any other agencies of the United States that insures deposits or the State of New Jersey Cash Management Fund. New Jersey statutes permit the deposit of public funds only in banks which meet the requirements of the Governmental Unit Deposit Protection Act or the State of New Jersey Cash Management Fund. This Act, commonly referred to as "GUDPA", requires that banks which accept public funds to be a public depository. The statutes require public depositories to maintain collateral for deposits of public funds that exceed insurance limits.

Custodial credit risk is the risk that in the event of a bank failure, the deposits may not be returned. The Commission does not have a specific deposit policy for custodial credit risk other than those policies that adhere to the requirements of statute. As of December 31, 2021, based upon the coverage provided by FDIC and NJGUDPA, no amount of the bank balances was exposed to custodial credit risk.

Based upon the limitation set forth by New Jersey Statutes and existing investment practices, the Commission is generally not exposed to credit risks and interest rate risks for its investments, nor is it exposed to foreign currency risk for its deposits and investments.

NOTES TO FINANCIAL STATEMENTS

DECEMBER 31, 2021 AND 2020

(3) <u>CASH AND CASH EQUIVALENTS (CONTINUED)</u>

Checking Accounts

Interest Rate Risk – In accordance with its cash management plan, the Commission ensures that any deposit or investments matures within the time period that approximates the prospective need for the funds, deposited or invested, so that there is not a risk to the market value of such deposits or investments.

Credit Risk – The Commission limits its investments to those authorized in its cash management plan which are permitted under state statutes.

The Commission held the following cash and cash equivalents at December 31:

<u>2021</u> <u>2020</u> <u>\$12,794,293</u> <u>\$11,273,792</u>

<u>\$12,794,293</u> <u>\$11,273,792</u>

The carrying amount of the Commission's cash and cash equivalents at cost at December 31, 2021 was \$12,794,293 the bank balance was \$12,895,160. Of the bank balance, \$250,000 was covered by federal depository insurance; \$12,645,160 was covered by the collateral pool maintained by the banks as required by New Jersey statutes.

(4) FUND TRANSFERS

Permanent intertrust fund transfers and interyear fund transfers are made upon the expressed approval of the Commissioners.

All fund transfers are recognized at the time actual transfers take place.

NOTES TO FINANCIAL STATEMENTS

DECEMBER 31, 2021 AND 2020

(5) MEMBERSHIP IN JOINT INSURANCE FUND (JOINT VENTURE)

New Jersey Counties Excess Joint Insurance Fund (NJC)

The Commission, via the County, is a member of the New Jersey Counties Excess Joint Insurance Fund (NJC) which provides excess insurance for each of the coverages noted above, as well as Public Officials Liability, Employment Practices Liability, Crime, Pollution Liability, Employed Lawyers Liability, Cyber Liability, and Non-Owned Aircraft Liability.

As a member of the NJC, the Commission could be subject to supplemental assessments in the event of deficiencies. If the assets of the NJC were to be exhausted, members would become jointly and severally liable for the NJC Fund's liabilities.

The NJC can declare and distribute dividends to members upon approval of the State of New Jersey Department of Insurance. These distributions are divided among the members in the same ratio as their individual assessment related to the total assessment of the membership for that fund year. In accordance with Statement No. 10 of the Government Account Standards Board, these distributions are used to reduce the amount recorded for the Commission's membership assessment in the year in which the distribution was declared.

,

NOTES TO FINANCIAL STATEMENTS

DECEMBER 31, 2021 AND 2020

(5) MEMBERSHIP IN JOINT INSURANCE FUND (JOINT VENTURE) - (CONTINUED)

Selected audited financial information for the Excess Insurance Fund as of December 31, 2021 is as follows:

	New Jersey Counties Excess Joint Insurance Fund (Unaudited)
Total Assets	<u>\$ 33,498,183</u>
Total Liabilities	<u>\$ 19,092,209</u>
Net Position	<u>\$ 14,405,974</u>
Total Revenue	<u>\$ 27,823,315</u>
Total Operating Expenses	<u>\$ 28,099,491</u>
Change in Net Position for the Year Ended December 31, 2021	<u>\$ (1,026,176)</u>
Distribution to Participating Members	<u>\$ 750,000</u>

The Commission records its share of the Net Position of the Joint Insurance Fund as Investment in Joint Venture. The net change in investment value is recorded as Non-Operating Revenue. For the years ended December 31, 2021 and 2020, the investment in the net position of the NJC joint venture is \$1,910,727 and \$2,023,024, respectively.

(6) RETURN OF SURPLUS

Any moneys for a fund year in excess of the amount necessary to fund all obligations for that fiscal year as certified by the Commission's actuary may be declared to be refundable as approved by the Commissioners. In 2021 the Commissioners approved a surplus return of \$425,000 from the 2018 Fund Year.

(7) <u>MINIMUM SURPLUS REQUIREMENTS</u>

There is no statutory minimum surplus requirements.

(8) DEFICIT FUND BALANCE

The Commission will liquidate any deficit in a fund balance by transferring from another fund or by assessing members for additional contributions.

NOTES TO FINANCIAL STATEMENTS

DECEMBER 31, 2021 AND 2020

(9) SUPPLEMENTAL ASSESSMENTS

The Commissioners shall by majority vote levy upon the member local units additional assessments wherever needed to supplement the Commission's claims, loss retention, or administrative accounts to assure the payment of the Commission's obligations.

(10) LOSS RESERVES

The liability for unpaid losses and loss adjustment expenses represents an estimate of the ultimate net cost of all losses and loss adjustment expenses incurred but not yet reported as of December 31, 2021. This estimate is based on the estimated ultimate cost of settling the claims considering the historical experience of the Commission, various other industry statistics, including the effects of inflation and other societal or economic factors, and the Commission's self-insured retention level. Management believes that the liability for unpaid losses is adequate to cover the ultimate cost of reported and unreported claims incurred but not yet paid. However, the ultimate cost may be more or less than the estimated liability. The Commission has created a loss reserve for any reported and potential unreported losses which have taken place but in which the Commission has not received notices or reports of losses.

NOTES TO FINANCIAL STATEMENTS

DECEMBER 31, 2021 AND 2020

(10) LOSS RESERVES (CONTINUED)

	PI	ROPERTY <u>FUND</u>		GENERAL LIABILITY <u>FUND</u>		AUTO LIABILITY <u>FUND</u>		VORKERS' MPENSATION FUND		
2018 Fund Year										
Case Reserves Discount on Reserves Losses Incurred But Not Reported (IBNR)	\$	- - -	\$	81,000 - 73,960	\$	100,000 - 13,094	\$	796,725 (20,603) 89,924		
	\$	-	\$	154,960	\$	113,094	\$	866,047	\$	1,134,101
2019 Fund Year										
Case Reserves Discount on Reserves Losses Incurred But Not Reported (IBNR)	\$	-	\$	233,123 - 116,870	\$	101,077 - 11,154	\$	1,348,830 (41,260) 171,301		
Losses incurred but Not Reported (IBNR)	\$	-	\$	349,993	\$	112,231	\$	1,478,871	\$	1,941,095
2020 Fund Year										
Case Reserves Discount on Reserves	\$	171,064 -	\$	33,521 -	\$	15,077 -	\$	1,003,176 (46,783)		
Losses Incurred But Not Reported (IBNR)	\$	171,064	\$	184,024 217,545	\$	110,976 126,053	\$	1,108,257 2,064,650	\$	2,579,312
2021 Fund Year		,	<u> </u>		<u> </u>	,	<u>, , , , , , , , , , , , , , , , , , , </u>	_,,	<u> </u>	_,,
Case Reserves Discount on Reserves Losses Incurred But Not Reported (IBNR)	\$	189,903 - 1,000	\$	35,799 - 310,591	\$	7,046 - 175,692	\$	714,571 (74,533) 1,434,177		
	\$	190,903	\$	346,390	\$	182,738	\$	2,074,214	\$	2,794,246
<u>Totals</u>										
Case Reserves Discount on Reserves	\$	360,967	\$	383,444	\$	223,200	\$	3,863,302 (183,179)	\$	4,830,913 (183,179)
Losses Incurred But Not Reported (IBNR)	\$	1,000 361,967	\$	1,068,888	\$	310,917 534,117	\$	2,803,659 6,483,782	\$	3,801,020 8,448,753
	Ψ	001,007	Ψ	1,000,000	Ψ	55 7 , 117	Ψ	0,400,702	Ψ	3,440,700

NOTES TO FINANCIAL STATEMENTS

DECEMBER 31, 2021 AND 2020

(11) CHANGES IN UNPAID CLAIMS LIABILITIES

As discussed in Note 2, the Commission establishes a liability for both reported and unreported insured events, which includes estimates of future payments of losses and related allocated claim adjustment expenses.

The following represents changes in those aggregate undiscounted reported and unreported liabilities for the Commission for all open fund years net of excess insurance recoveries as of December 31, 2021 and 2020:

	<u>2021</u>	<u>2020</u>
Total unpaid claims and claim adjustment expenses all Fund years - beginning of year Incurred claims and claim adjustment expenses:	\$9,090,978	\$6,208,575
Provision for insured events of current fund year	3,417,473	5,250,197
Changes in provision for insured events of prior fund years Total incurred claims and claim adjustment expenses all Fund years	(1,457,682)	(639,720)
	\$11,050,769	\$10,819,052
Payments: Claims and claim adjustment expenses: Attributable to insured events of current fund year Attributable to insured events of prior fund years	623,227 	896,745 831,329
Total Payments all Fund years	\$2,602,015	\$1,728,074
Total unpaid claims and claim adjustment expenses all Fund years - end of year	<u>\$8,448,753</u>	<u>\$9,090,978</u>

NOTES TO FINANCIAL STATEMENTS

DECEMBER 31, 2021 AND 2020

(12) SUBSEQUENT EVENTS

The Union County Insurance Fund Commission has evaluated subsequent events occurring after the financial statement date through August 25, 2022, which is the date the financial statements were available to be issued. Based on this evaluation, the Union County Insurance Fund Commission has determined the following:

COVID-19 Pandemic

While there are many issues that are increasing claims costs for New Jersey public entities, management is confident that the Commission and its affiliated excess insurer, the New Jersey Counties Excess Joint Insurance Fund, are in an exceptionally strong position because of years of conservative financial practices. Management continues to evaluate the impact of the COVID-19 pandemic on workers' compensation claims to the Commission.

Claims Activity

Workers' compensation claims are also expected to increase because of recent changes in the public employee pension plans that will reduce the plans' contribution in total disability claims. The Commission's members are experiencing a lower rate of other employee accidents because of improved safety programs. Liability claims are increasing because of the recent change in the statute of limitations for sexual molestation lawsuits and the reluctance of the NJ Court System to grant summary judgements when Title 59 immunities should apply.

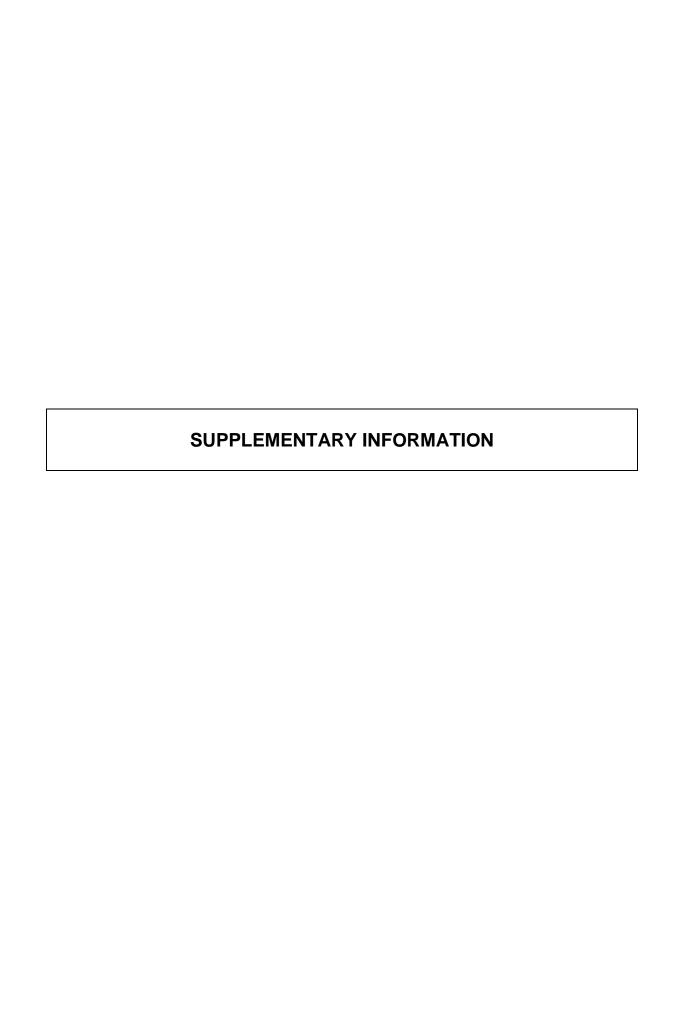
Excess Reinsurance Premiums

Management also expects a sharp increase in excess and reinsurance premiums, especially for property insurance and cyber liability insurance.

There are no further subsequent events that have occurred which require disclosure in the financial statements.

(13) LITIGATION, CLAIMS AND CONTINGENT LIABILITIES

In the opinion of management, claims or lawsuits incidental to the business of the Commission have been adequately provided for in the financial statements.



SCHEDULE A

UNION COUNTY INSURANCE FUND COMMISSION

HISTORICAL YEAR OPERATING RESULTS ANALYSIS

FUND YEARS 2018, 2019. 2020 AND 2021

DECEMBER 31, 2021

<u>Underwriting Income:</u> Regular Contributions	\$	19,737,178.88				
Supplemental Contributions		-				
Other Income		-				
Total Income					\$	19,737,178.88
Incurred Liabilities:						
Claims:	•	0.000.470.00				
Paid Case Reserves	\$	6,338,473.99				
Discount on Reserves		4,830,912.91 (183,179.00)				
IBNR Reserve		3,801,019.59				
Subtotal	_	3,001,019.39	\$	14,787,227.49		
Cubiciai			Ψ	14,707,227.43		
Less Excess Insurance:						
Received	\$	(429,515.00)				
Recoverable		308,775.00				
Subtotal				(120,740.00)		
Limited Incurred Claims			\$	14,907,967.49		
- Fyrancia -						
Expenses: Administrative		739,955.55				
Subtotal Expenses	_	739,933.33		739,955.55		
Subtotal Expenses			_	739,933.33		
Total Incurred Liabilities					-	15,647,923.04
Underwriting Surplus/(Deficit)					\$	4,089,255.84
						, ,
Investment Income					-	306,029.48
Gross Operating Surplus/(Deficit)					\$	4,395,285.32
Return of Surplus:						
Paid	\$	425,000.00				
Authorized and Unpaid		-				
Subtotal Return of Surplus					_	425,000.00
Net Current Surplus/(Deficit)					\$	3,970,285.32
					=	

SCHEDULE B

UNION COUNTY INSURANCE FUND COMMISSION

HISTORICAL BALANCE SHEET

FUND YEARS 2018, 2019, 2020 AND 2021

DECEMBER 31, 2021

Assets:					
Cash and Investments	\$ 12,794,293.18				
		•	10 = 0 1 000 10		
		\$	12,794,293.18		
Receivables:					
Excess Insurance	308,775.00				
Miscellaneous Receivable	-				
Prepaid Expenses	-				
Assessments	-				
Other	\$ -				
Total Receivables			308,775.00	_	
<u>Total Assets</u>				\$	13,103,068.18
Liabilities:					
Claims:					
Case Reserves	\$ 4,830,912.91				
Discount on Reserves	(183,179.00)				
IBNR Reserve	 3,801,019.59				
Subtotal Claims		\$	8,448,753.50		
Deferred Revenue	673,742.02		673,742.02		
Expenses (Unpaid):					
Administrative	\$ 10,287.03				
Subtotal Expenses			10,287.03	-	
Total Liabilities				-	9,132,782.55
Net Current Surplus/(Deficit)				\$	3,970,285.32

FUND YEAR OPERATING RESULTS ANALYSIS

FUND YEAR 2018

DECEMBER 31, 2021

Underwriting Income: Regular Contributions Supplemental Contributions Other Income Total Income	\$_	5,739,964.15 - -			\$	5,739,964.15
Incurred Liabilities: Claims: Paid Case Reserves Discount on Reserves IBNR Reserve Subtotal	\$ -	2,339,829.77 977,725.42 (20,602.99) 176,978.43	\$	3,473,930.63		
Less Excess Insurance: Received Recoverable Subtotal Limited Incurred Claims	\$ _	-	\$	3,473,930.63	-	
Expenses: Administrative Subtotal Expenses	\$_	179,138.77	-	179,138.77		
Total Incurred Liabilities						3,653,069.40
Underwriting Surplus/(Deficit)					\$	2,086,894.75
Investment Income					_	184,407.26
Gross Operating Surplus/(Deficit)					\$	2,271,302.01
Return of Surplus: Paid Authorized and Unpaid Subtotal Return of Surplus	\$_	425,000.00			-	425,000.00
Net Current Surplus/(Deficit)					\$	1,846,302.01

FUND YEAR OPERATING RESULTS ANALYSIS

FUND YEAR 2019

DECEMBER 31, 2021

Underwriting Income: Regular Contributions Supplemental Contributions Other Income Total Income	\$ -	4,982,336.73		\$	4,982,336.73
Incurred Liabilities: Claims: Paid Case Reserves Discount on Reserves IBNR Reserve Subtotal	\$	2,657,025.43 1,683,030.00 (41,259.98) 299,325.16	4,598,120.61		
Less Excess Insurance: Received Recoverable Subtotal Limited Incurred Claims	\$ _	- - - \$	4,598,120.61	_	
Expenses: Administrative Subtotal Expenses	\$_	182,917.78	182,917.78	_	
Total Incurred Liabilities				_	4,781,038.39
Underwriting Surplus/(Deficit)				\$	201,298.34
Investment Income				-	85,725.42
Gross Operating Surplus/(Deficit)				\$	287,023.76
Return of Surplus: Paid Authorized and Unpaid Subtotal Return of Surplus	\$ _	-		_	<u>-</u>
Net Current Surplus/(Deficit)				\$	287,023.76

FUND YEAR OPERATING RESULTS ANALYSIS

FUND YEAR 2020

DECEMBER 31, 2021

Underwriting Income: Regular Contributions Supplemental Contributions Other Income Total Income	\$ -	5,124,850.00 - -			\$	5,124,850.00
Incurred Liabilities: Claims: Paid Case Reserves Discount on Reserves IBNR Reserve Subtotal	\$ -	718,391.46 1,222,838.28 (46,783.01) 1,403,256.54	\$	3,297,703.27		
Less Excess Insurance: Received Recoverable Subtotal Limited Incurred Claims	\$ -	(429,515.00) 308,775.00	\$	(120,740.00) 3,418,443.27	-	
Expenses: Administrative Subtotal Expenses	\$_	187,315.16	-	187,315.16	_	
Total Incurred Liabilities					-	3,605,758.43
Underwriting Surplus/(Deficit)					\$	1,519,091.57
Investment Income					_	28,370.22
Gross Operating Surplus/(Deficit)					\$	1,547,461.79
Return of Surplus: Paid Authorized and Unpaid Subtotal Return of Surplus	\$ -	-			<u>-</u>	
Net Current Surplus/(Deficit)					\$	1,547,461.79

FUND YEAR OPERATING RESULTS ANALYSIS

FUND YEAR 2021

DECEMBER 31, 2021

Underwriting Income: Regular Contributions Supplemental Contributions Other Income Total Income	\$	3,890,028.00		\$	3,890,028.00
Incurred Liabilities: Claims: Paid Case Reserves Discount on Reserves IBNR Reserve Subtotal	\$	623,227.33 947,319.21 (74,533.02) 1,921,459.46	3,417,472.98		
Less Excess Insurance: Received Recoverable Subtotal Limited Incurred Claims	\$ -	- - - \$	3,417,472.98	-	
Expenses: Administrative Subtotal Expenses	\$_	190,583.84	190,583.84	-	
Total Incurred Liabilities				_	3,608,056.82
Underwriting Surplus/(Deficit)				\$	281,971.18
Investment Income				_	7,526.58
Gross Operating Surplus/(Deficit)				\$	289,497.76
Return of Surplus: Paid Authorized and Unpaid Subtotal Return of Surplus	\$_	-		-	<u>.</u>
Net Current Surplus/(Deficit)				\$	289,497.76

UNION COUNTY INSURANCE FUND COMMISSION

FUND YEAR ACCOUNT OPERATING RESULTS ANALYSIS - FUND YEAR 2018

DECEMBER 31, 2021

	Į		COVE	COVERAGES AND OTHER ACCOUNTS	R ACC	OUNTS			
	·	PROPERTY	GENERAL <u>LIABILITY</u>	AUTO <u>LIABILITY</u>	8 -	WOKKERS' COMPENSATION INSURANCE	GENERAL AND ADMINISTRATIVE		TOTAL
Underwriting Income Regular Contributions (Earned) Supplemental Contributions	↔	320,021.00	\$ 427,942.00	\$ 259,693.00	↔	4,546,370.00 \$	185,938.15	€	5,739,964.15
Other Income (Except Investments) <u>Total Income</u>	₩	320,021.00	\$ 427,942.00	\$ 259,693.00	₩	4,546,370.00 \$	185,938.15		5,739,964.15
Incurred Liabilities Claims (Limited Incurred)	↔	290,046.32	\$ 572,916.00	\$ 136,204.00	↔	2,474,764.31 \$	170 138 77	€	3,473,930.63
Total Liabilities	 ∽	290,046.32	\$ 572,916.00	\$ 136,204.00	 •	2,474,764.31			3,653,069.40
Underwriting Surplus/(Deficit)	\$	29,974.68 \$	(144,974.00)	\$ 123,489.00	₩.	2,071,605.69 \$	6,799.38	₩	2,086,894.75
Adjustments Investment Income	↔	1,593.23	\$ 14,588.37	\$ 10,624.33	↔	151,655.14 \$	5,946.19	↔	184,407.26
Total Adjustments	₩	1,593.23	\$ 14,588.37	\$ 10,624.33	₩	151,655.14 \$	5,946.19	 ∽	184,407.26
Gross Operating Surplus (Deficit)	↔	31,567.91	\$ (130,385.63)	\$ 134,113.33	↔	2,223,260.83 \$	12,745.57	₩	2,271,302.01
Return of Surplus	↔	1	- -	· · · · · · · · · · · · · · · · · · ·	↔	425,000.00 \$		↔	425,000.00
Net Current Surplus (Deficit)	⇔	31,567.91	\$ (130,385.63)	\$ 134,113.33	છ	1,798,260.83	12,745.57	↔	1,846,302.01

FUND YEAR ACCOUNT OPERATING RESULTS ANALYSIS - FUND YEAR 2019

DECEMBER 31, 2021

COVERAGES AND OTHER ACCOUNTS

		PROPERTY	GENERAL <u>LIABILITY</u>	AUTO <u>LIABILITY</u>	WORKERS' COMPENSATION INSURANCE	GENERAL AND ADMINISTRATIVE	TOTAL
Underwriting Income Regular Contributions (Earned) Supplemental Contributions	↔	306,379.43	385,650.83 \$	232,997.86 \$	3,870,000.01 \$	187,308.60 \$	4,982,336.73
Other Income (Except Investments) <u>Total Income</u>	 	306,379.43	385,650.83	232,997.86 \$	3,870,000.01	187,308.60 \$	4,982,336.73
Incurred Liabilities Claims (Limited Incurred)	↔	115,092.98	622,809.00 \$	119,970.00 \$	3,740,248.63 \$		4,598,120.61
Expenses Total Liabilities	 ₩	115,092.98	\$ 622,809.00	119,970.00 \$	3,740,248.63	ľ	4,781,038.39
Underwriting Surplus/(Deficit)	↔	191,286.45	(237,158.17) \$	113,027.86 \$	129,751.38 \$	4,390.82 \$	201,298.34
Adjustments Investment Income	↔	4,174.43 \$	7,934.33 \$	5,141.31 \$	67,865.20 \$	610.15 \$	85,725.42
ransiers <u>Total Adjustments</u>	 ₩	4,174.43	7,934.33 \$	5,141.31 \$	67,865.20 \$	610.15 \$	85,725.42
Gross Operating Surplus (Deficit)	↔	195,460.88	(229,223.84) \$	118,169.17 \$	197,616.58 \$	\$ 2,000.97	287,023.76
Return of Surplus	₩	1	-		9	₩ -	
Net Current Surplus (Deficit)	↔	195,460.88	(229,223.84) \$	118,169.17 \$	197,616.58	\$,000.97	287,023.76

FUND YEAR ACCOUNT OPERATING RESULTS ANALYSIS - FUND YEAR 2020

DECEMBER 31, 2021

COVERAGES AND OTHER ACCOUNTS

		PROPERTY	GE	GENERAL <u>LIABILITY</u>	AUTO <u>LIABILITY</u>	WORKERS' COMPENSATION INSURANCE	Z	GENERAL AND ADMINISTRATIVE	TOTAL
Underwriting Income Regular Contributions (Earned) Supplemental Contributions	↔	355,673.00	39	393,364.00 \$	237,658.00	\$ 3,947,400.50	↔	190,754.50 \$	5,124,850.00
Other Income (Except Investments) <u>Total Income</u>	₩	355,673.00	\$	393,364.00 \$	237,658.00	\$ 3,947,400.50	•	190,754.50 \$	5,124,850.00
Incurred Liabilities Claims (Limited Incurred)	↔	312,774.54	\$ 21	217,637.00 \$	135,780.00	\$ 2,752,251.73	မ က	⇔	ć,
Expenses Total Liabilities	∀	312,774.54	\$ 21	217,637.00	135,780.00	\$ 2,752,251.73	န	187,315.16	3,605,758.43
Underwriting Surplus/(Deficit)	↔	42,898.46	\$	175,727.00 \$	101,878.00	\$ 1,195,148.77	\$ 	3,439.34 \$	1,519,091.57
Adjustments Investment Income	↔	1,870.43	€	3,164.78 \$	1,864.38	\$ 20,357.94	4 &	1,112.69 \$	28,370.22
Total Adjustments	₩	1,870.43	 \$	3,164.78 \$	1,864.38	\$ 20,357.94	4 8	1,112.69 \$	28,370.22
Gross Operating Surplus (Deficit)	₩	44,768.89	\$ 17	178,891.78 \$	103,742.38	\$ 1,215,506.71	₩	4,552.03 \$	1,547,461.79
Return of Surplus	₩	1	₩	٠	1	·	\$	-	1
Net Current Surplus (Deficit)	↔	44,768.89	\$ 17	178,891.78 \$	103,742.38	\$ 1,215,506.71	<u>-</u>	4,552.03 \$	1,547,461.79

UNION COUNTY INSURANCE FUND COMMISSION

FUND YEAR ACCOUNT OPERATING RESULTS ANALYSIS - FUND YEAR 2020

DECEMBER 31, 2021

				COVER/	COVERAGES AND OTHER ACCOUNTS WORKE	R ACCOUNTS WORKERS'	S ERS'	GENERAL		
	—,	PROPERTY	GEN	GENERAL LIABILITY	AUTO <u>LIABILITY</u>	COMPENSATION INSURANCE	SATION	AND ADMINISTRATIVE	TOTAL	
Underwriting Income Regular Contributions (Earned) Supplemental Contributions	↔	319,500.00	\$ 363	363,600.00 \$	203,400.00	\$ 2,809	2,809,258.00 \$	194,270.00	\$ 3,890,028.00	
Other Income (Except Investments) <u>Total Income</u>	₩	319,500.00	\$	363,600.00	203,400.00	\$ 2,809	2,809,258.00 \$	194,270.00	\$ 3,890,028.00	1 1
Incurred Liabilities Claims (Limited Incurred)	↔	250,225.56	\$ 346	346,390.00 \$	193,230.00	\$ 2,627	2,627,627.42 \$	100 583 84	\$ 3,417,472.98	
Total Liabilities	 ₩	250,225.56	\$ 346	346,390.00 \$	193,230.00	\$ 2,627	2,627,627.42 \$	190,583.84	\$ 3,608,056.82	1 1
Underwriting Surplus/(Deficit)	↔	69,274.44	\$	17,210.00 \$	10,170.00	\$ 181	81,630.58 \$	3,686.16	\$ 281,971.18	1
Adjustments Investment Income	↔	296.51	∽	472.79 \$	262.17	€	3,578.34 \$	2,916.77	\$ 7,526.58	
Total Adjustments	↔	296.51	₩	472.79 \$	262.17	8 8	3,578.34 \$	2,916.77	\$ 7,526.58	1 1
Gross Operating Surplus (Deficit)	↔	69,570.95	\$	17,682.79 \$	10,432.17	\$ 185	85,208.92 \$	6,602.93	\$ 289,497.76	ı
Return of Surplus	↔	1	€	٠	1	€	\$ '		· · ·	I
Net Current Surplus (Deficit)	↔	69,570.95	\$ 17	17,682.79 \$	10,432.17	\$ 185	85,208.92 \$	6,602.93	\$ 289,497.76	II

FUND YEAR CLAIMS ANALYSIS

FUND YEAR - 2018

DECEMBER 31, 2021

			COVERAGES	GES		
		PROPERTY	GENERAL <u>LIABILITY</u>	AUTO <u>LIABILITY</u>	WORKER'S COMPENSATION INSURANCE	TOTAL
Paid Claims Case Reserves Discount on Reserves	⇔	290,046.32 \$	417,956.16 \$ 81,000.00	23,109.54 100,000.00	\$ 1,608,717.75 \$ 796,725.42 (20,602.99)	2,339,829.77 977,725.42 (20,602.99) 176,978,43
Subtotal	₩	290,046.32 \$	572,916.00 \$		\$ 2,474,764.31 \$	3,473,930.63
Excess Insurance: Received	↔	<i>⇔</i>	€	ı	\$ '	
Subtotal	₩	φ - 	φ '		\$ - - - - - -	
Incurred Claims	↔	290,046.32 \$	572,916.00 \$	136,204.00 \$	\$ 2,474,764.31 \$	3,473,930.63
Number of Claims		75	174	45	272	
Cost/Claim	₩	3,867.28 \$	3,292.62 \$	3,026.76 \$	\$ 9,098.40	

FUND YEAR CLAIMS ANALYSIS

FUND YEAR - 2019

DECEMBER 31, 2021

Paid Claims Case Reserves Discount on Reserves IBNR Reserve Subtotal Excess Insurance: Received Recoverable	ω ω ω	PROPERTY 115,092.98 \$	COVERAGES GENERAL LIABILITY 272,815.90 \$ 233,123.00 - 116,870.10 622,809.00 \$	AUTO ABILITY 7,738.98 101,077.00 11,154.02 119,970.00	WORKER'S COMPENSATION INSURANCE \$ 2,261,377.57 \$ 1,348,830.00 (41,259.98) 171,301.04 \$ 171,301.04 \$ \$ 3,740,248.63 \$ \$ \$ \$	2,657,025.43 1,683,030.00 (41,259.98) 299,325.16 4,598,120.61
Subtotal	₩	 \$ -	₩ 	1		
Incurred Claims	↔	115,092.98 \$	622,809.00 \$	119,970.00 \$	\$ 3,740,248.63 \$	4,598,120.61
Number of Claims		62	165	34	238	
Cost/Claim	₩	1,856.34 \$	3,774.60	3,528.53 \$	\$ 15,715.33	

FUND YEAR CLAIMS ANALYSIS

FUND YEAR - 2020

DECEMBER 31, 2021

			COVERAGES	GES		
	<u> </u>	PROPERTY	GENERAL <u>LIABILITY</u>	AUTO <u>LIABILITY</u>	WORKER'S COMPENSATION INSURANCE	TOTAL
Paid Claims Case Reserves Discount on Reserves	↔	51,527.44 \$ 171,064.10	92.00 \$ 33,521.18	9,727.08 (15,077.00	\$ 657,044.94 \$ 1,003,176.00 (46,783.01)	718,391.46 1,222,838.28 (46,783.01)
Subtotal	₩	222,591.54 \$	217,637.00 \$	135,780.00 \$		3,297,703.27
Excess Insurance: Received	↔	(90,183.00) \$	⇔		\$ (339,332.00) \$	(429,515.00)
Subtotal	₩	(90,183.00) \$	₩ 		\$ (30,557.00) \$	(120,740.00)
Incurred Claims	\$	312,774.54 \$	217,637.00 \$	135,780.00 \$	\$ 2,752,251.73 \$	3,418,443.27
Number of Claims		23	134	21	358	
Cost/Claim	∨	13,598.89 \$	1,624.16	6,465.71 \$	\$ 7,687.85	

FUND YEAR CLAIMS ANALYSIS

FUND YEAR - 2021

DECEMBER 31, 2021

Paid Claims Case Reserves Discount on Reserves IBNR Reserve Subtotal Excess Insurance: Received Recoverable Subtotal Incurred Claims	<u> </u>	59,322.63 \$ 189,903.05 - 999.88 250,225.56 \$ \$ \$ - \$ \$ \$ \$ \$ \$ \$	GENERAL LIABILITY L 335,799.34 346,390.00 \$	AUTO 10,491.73 7,046.00 - 175,692.27 193,230.00	WORKER'S COMPENSATION INSURANCE \$ 553,412.97 \$ 714,570.82 (74,533.02) 1,434,176.65 \$ 2,627,627.42 \$ \$ \$ 2,627,627.42 \$	TOTAL 623,227.33 947,319.21 (74,533.02) 1,921,459.46 3,417,472.98
Number of Claims		43	96	#	256	
Cost/Claim	₩	5,819.20 \$	3,608.23 \$	17,566.36 \$	\$ 10,264.17	

UNION COUNTY INSURANCE FUND COMMISSION

STATEMENT OF EXPENDITURES - FUND YEAR 2018

FOR THE YEAR ENDED DECEMBER 31, 2021

		BUDGET		EXPENDED		LOSS <u>RESERVES</u>	UNEXPENDED/ (OVEREXPENDED)
Claims: Property Fund General Liability Fund Automobile Liability Fund Worker's Compensation Fund	\$	320,021.00 427,942.00 259,693.00 4,546,370.00	\$	290,046.32 417,956.16 23,109.54 1,608,717.75	\$	- 154,959.84 113,094.46 866,046.56	\$ 29,974.68 (144,974.00) 123,489.00 2,071,605.69
Total	\$ _	5,554,026.00	\$	2,339,829.77	\$	1,134,100.86	\$ 2,080,095.37
Operating Expenses: Executive Director Actuary Attorney Auditor Treasurer General Expenses	\$	153,686.00 7,569.00 4,000.00 9,344.00 4,000.00 7,335.00	\$	153,686.00 5,900.00 4,000.00 9,000.00 4,000.00 2,552.77			\$ 1,669.00 - 344.00 - 4,782.23
Total	\$ _	185,934.00	\$	179,138.77	· <u>-</u>		\$ 6,795.23
TOTAL	\$_	5,739,960.00	\$_	2,518,968.54	\$	1,134,100.86	\$ 2,086,890.60

UNION COUNTY INSURANCE FUND COMMISSION

STATEMENT OF EXPENDITURES - FUND YEAR 2019

FOR THE YEAR ENDED DECEMBER 31, 2021

		BUDGET	EXPENDED		LOSS <u>RESERVES</u>	UNEXPENDED/ (OVEREXPENDED)
Claims: Property Fund General Liability Fund Automobile Liability Fund Worker's Compensation Fund	\$	306,379.00 385,651.00 232,998.00 3,870,000.00	\$ 115,092.98 272,815.90 7,738.98 2,261,377.57	\$	349,993.10 112,231.02 1,478,871.06	\$ 191,286.02 (237,158.00) 113,028.00 129,751.37
Total	\$ _	4,795,028.00	\$ 2,657,025.43	\$	1,941,095.18	\$ 196,907.39
Operating Expenses: Executive Director Actuary Attorney Auditor Treasurer General Expenses	\$	156,760.00 6,018.00 4,000.00 9,531.00 4,000.00 7,000.00	\$ 156,760.00 6,018.00 4,000.00 9,450.00 4,000.00 2,689.78			\$ - - 81.00 - 4,310.22
Total	\$	187,309.00	\$ 182,917.78	. <u>-</u>		\$ 4,391.22
TOTAL	\$_	4,982,337.00	\$ 2,839,943.21	\$	1,941,095.18	\$ 201,298.61

UNION COUNTY INSURANCE FUND COMMISSION

STATEMENT OF EXPENDITURES - FUND YEAR 2020

FOR THE YEAR ENDED DECEMBER 31, 2020

		BUDGET	EXPENDED		LOSS <u>RESERVES</u>	UNEXPENDED/ (OVEREXPENDED)
Claims: Property Fund General Liability Fund	\$	355,673.00 393,364.00	\$ 51,527.44 92.00	\$	171,064.10 217,545.00	\$ 133,081.46 175,727.00
Automobile Liability Fund Worker's Compensation Fund		237,658.00 3,947,400.00	9,727.08 657,044.94		126,052.92 2,064,649.79	101,878.00 1,225,705.27
Total	\$	4,934,095.00	\$ 718,391.46	\$	2,579,311.81	\$ 1,636,391.73
Operating Expenses:						
Executive Director Actuary Attorney Auditor Treasurer General Expenses	\$	159,895.00 6,138.00 4,000.00 9,722.00 4,000.00 7,000.00	\$ 159,895.08 6,138.00 4,000.00 10,000.00 4,000.00 3,282.08			\$ (0.08) - - (278.00) - 3,717.92
Total	\$	190,755.00	\$ 187,315.16	· -		\$ 3,439.84
TOTAL	\$_	5,124,850.00	\$ 905,706.62	\$	2,579,311.81	\$ 1,639,831.57

UNION COUNTY INSURANCE FUND COMMISSION

STATEMENT OF EXPENDITURES - FUND YEAR 2021

FOR THE YEAR ENDED DECEMBER 31, 2021

		BUDGET	EXPENDED		LOSS <u>RESERVES</u>	UNEXPENDED/ (OVEREXPENDED)
Claims: Property Fund General Liability Fund Automobile Liability Fund Worker's Compensation Fund	\$	319,500.00 363,600.00 203,400.00 2,809,258.00	\$ 59,322.63 - 10,491.73 553,412.97	\$	191,902.81 656,980.66 358,430.54 3,582,924.12	\$ 68,274.56 (293,380.66) (165,522.27) (1,327,079.09)
Total	\$	3,695,758.00	\$ 623,227.33	\$	4,790,238.13	\$ (1,717,707.46)
Operating Expenses: Executive Director Actuary Attorney Auditor Treasurer General Expenses	\$	163,093.00 6,261.00 4,000.00 9,916.00 4,000.00 7,000.00	\$ 163,092.96 6,261.00 4,000.00 9,916.00 4,000.00 3,313.88			\$ 0.04 - - - - 3,686.12
Total	\$ _	194,270.00	\$ 190,583.84	-		\$ 3,686.16
TOTAL	\$_	3,890,028.00	\$ 813,811.17	\$	4,790,238.13	\$ (1,714,021.30)

STATE REQUIRED SUPPORTING SCHEDULE - YEAR END

ANALYSIS OF CASH AND INVESTMENTS

DECEMBER 31, 2021

<u>BANK</u>	<u>AMOUNT</u>
Investors Bank - Administrative Account Investors Bank - Claims Account	\$ 12,701,851.13 193,308.64
	\$ 12,895,159.77
Add: Deposits in Transit	- (400,000,50)
Less: Outstanding Checks	 (100,866.59)
	\$ 12,794,293.18

STATE REQUIRED SUPPORTING SCHEDULE - YEAR END REPORT

ANALYSIS OF ACCOUNTS RECEIVABLE

DECEMBER 31, 2021

Excess Insurance Receivable Other Receivables		\$	308,775 -
		\$	308,775
	ANALYSIS OF PREPAID EXPENSES		
	DECEMBER 31, 2021		
Prepaid Expenses		\$	-
		\$	
	ANALYSIS OF EXPENSES PAYABLE		
	<u>DECEMBER 31, 2021</u>		
Administrative Fund:			
Auditor General Expenses		\$	9,916 371
Ocheral Expenses		\$	10,287
		Ψ	10,207

RECONCILIATION OF CLAIMS LIABILITIES BY FUND FOR THE PERIOD JANUARY 1, 2021 TO DECEMBER 31, 2021

		PROPERTY	<u> </u>	GENERAL LIABILITY		AUTOMOBILE	OI	WORKERS' COMPENSATION	TOTAL	
Total Unpaid Claim and Claim Adjustment Expenses - Beginning of Year	↔	296,481.29	&	1,622,681.32	↔	421,324.51	↔	6,750,490.81 \$	9,090,977.93	
Incurred Claims and Claims Adjustment Expenses: Provision for Insured Events of Current Fund Year		250,225.56		346,390.00		193,230.00		2,627,627.42	3,417,472.98	
Fund Years	l	(22,861.49)		(350,897.68)	I	(66,042.06)	ļ	(1,017,880.79)	(1,457,682.02)	\sim
Total Incurred Claims and Claims Adjustment Expenses all Fund Years	↔	523,845.36	& 	1,618,173.64	છ	548,512.45	∀	8,360,237.44 \$	11,050,768.89	_ 1
Payments: Claims and Claims Adjustment Expenses: Attributable to Insured Events of Current Fund Year Attributable to Insured Events of Prior Fund Years	∨	59,322.63 102,555.70	₩	549,285.70	∨	10,491.73 3,904.05	⊬	553,412.97 \$ 1,323,042.61	623,227.33 1,978,788.06	1
Total Payments All Fund Years	∨	161,878.33	₽	549,285.70	↔	14,395.78	↔	1,876,455.58 \$	2,602,015.39	_1
Total Unpaid Claim and Claim Adjustment Expenses - End of Year	₩	361,967.03	₩	1,068,887.94	₩	534,116.67	∥ ∽	6,483,781.86 \$	8,448,753.50	_ 11

TEN-YEAR CLAIMS DEVELOPMENT INFORMATION (Unaudited)

	Ϊ́Ε	Fiscal Period Ending December 31	ng December 31	
Doguisod Contribution and Invastment Doversion	2018	<u>2019</u>	2020	2021
Required Contribution and Investment Nevertue. Earned Ceded	5,739,964	4,982,337	5,135,521	3,943,834
	5,739,964	4,982,337	5,135,521	3,943,834
Unallocated Expenses	179,139	182,917	187,052	190,847
Estimated Claims and Expenses, End of Policy Year Incurred	5,605,510	4,808,287	4,820,682	3,417,473
Net Incurred	5,605,510	4,808,287	4,820,682	3,417,473
Paid (Cumulative) as of: End of Policy Year One Year Later Two Years Later Three Years Later Four Years Later Five Years Later Six Years Later Seven Years Later	1,350,944 1,644,242 1,889,318 2,339,830	914,397 1,500,650 2,657,025	896,745 839,131	623,227
Reestimated Ceded Claims and Expenses		ı	ı	
Reestimated Incurred Claims and Expense: End of Policy Year One Year Later Two Years Later Three Years Later Four Years Later Five Years Later Six Years Later Six Years Later Six Years Later Nine Years Later	5,605,510 3,958,927 3,917,992 3,473,931	4,808,287 4,209,503 4,598,121	4,820,682 3,418,443	3,417,473
Increase/(Decrease) in Estimated Incurred Claims and Expense From End of Policy Year	(2,131,579)	(210,166)	(1,402,239)	

DECEMBER 31, 2021 AND 2020

COMMENTS AND RECOMMENDATIONS

NONE